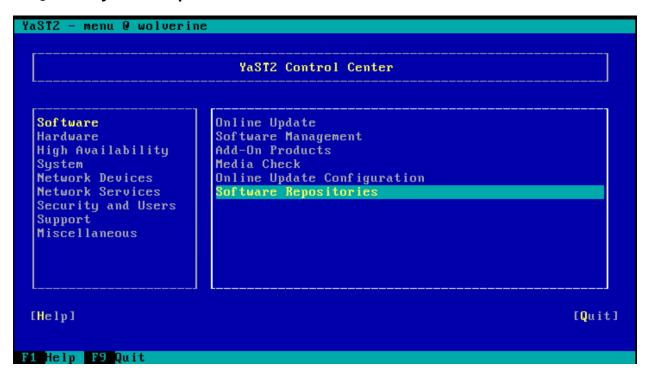
Login to the server console and type in **yast** and press Enter

```
Wolverine:/opt # yast_
```

Navigate to **Software Repositories**



```
YaST2 - repositories @ wolverine
 Configured Software Repositories
                                                            View
                                                            All repositories 1
  Priority
                |Enabled|Autorefresh|Name
   99 (Default)
                                    AP-LATEST-UPDATES
                                                             http://appliance
   99 (Default)
                                     SLES-HAE-LATEST-UPDATES http://appliance
   99 (Default)
                                                             http://appliance
                                    SLES-LATEST-UPDATES
   99 (Default)
                                    ST
                                                             http://appliance
 AP-LATEST-UPDATES
 URL: http://appliance-repo.axway.com/products/ap/7.1.1/updates
 Category: YUM
 Properties
 [x] Enabled
                              Priority
                                  1 99T
 [x] Automatically Refresh
 [ ] Keep Downloaded Packages
 [Add][Edit][Delete]
                                                       [GPG Keys...][Refresh↓]
                                               [Cancel]
                                                                        E OK 1
[Help]
F9 Cancel F10 DK
```

With the Tab key navigate to the list and using the arrow keys mark every single repository and press enter to disable it

```
YaST2 - repositories @ wolverine
 Configured Software Repositories
                                                            View
                                                            All repositories∭↓
  Priority
                Enabled Autorefresh Name
                                                             URL
   99 (Default)
                                    AP-LATEST-UPDATES
                                                             http://appliance
   99 (Default)
                                    SLES-HAE-LATEST-UPDATES http://appliance
   99 (Default)
                                     SLES-LATEST-UPDATES
                                                             http://appliance
   99 (Default)
                                                             http://appliance
                                    ST
 Sİ
 URL: http://appliance-repo.axway.com/products/st/5.3.3/updates
 Category: YUM
 Properties
 [ ] Enabled
                               Priority
                                  ↓ 991
 [x] Automatically Refresh
 [ ] Keep Downloaded Packages
 [Add][Edit][Delete]
                                                       [GPG Keys...][Refresh↓]
                                               [Cancel]
                                                                         [ OK ]
[Help]
F9 Cancel F10 DK
```

With the Tab key navigate to Add and press enter

```
YaST2 - repositories @ wolverine
 Configured Software Repositories
                                                            View
                                                            All repositories 1
  Priority
                                                             URL
                Enabled Autorefresh Name
   99 (Default)
                                    AP-LATEST-UPDATES
                                                             http://appliance
   99 (Default)
                                     SLES-HAE-LATEST-UPDATES http://appliance
   99 (Default)
                                     SLES-LATEST-UPDATES
                                                             http://appliance
   99 (Default)
                              ¥
                                    ST
                                                             http://appliance
 SŤ
 URL: http://appliance-repo.axway.com/products/st/5.3.3/updates
 Category: YUM
 Properties
 [ ] Enabled
                               Priority
 [x] Automatically Refresh
                                  1 991
 [ ] Keep Downloaded Packages
 [Add][Edit][Delete]
                                                       [GPG Keys...][Refresh↓]
[Help]
                                               [Cancel]
                                                                         [ OK ]
F9 Cancel F10 DK
```

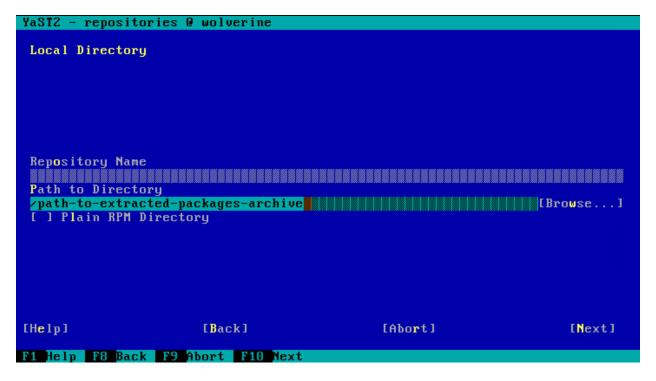
Select **Local Directory**

```
YaST2 - repositories @ wolverine
 Media Type
              ( ) Scan Using SLP...
              (x) Specify URL...
              ( ) FTP...
              ( ) HTTP...
              ( ) HTTPS...
              ( ) SMB/CIFS
              ( ) NFS...
              ( ) CD...
              ( ) DVD...
              ( ) Hard Disk...
             ( ) USB Mass Storage (USB Stick, Disk)...
( ) Local Directory...
( ) Local ISO Image...
              [x] Download repository description files
[Help]
                                                     [Abort]
                                                                                 [Next]
                           [Back]
F1 Help F8 Back F9 Abort F10 Next
```

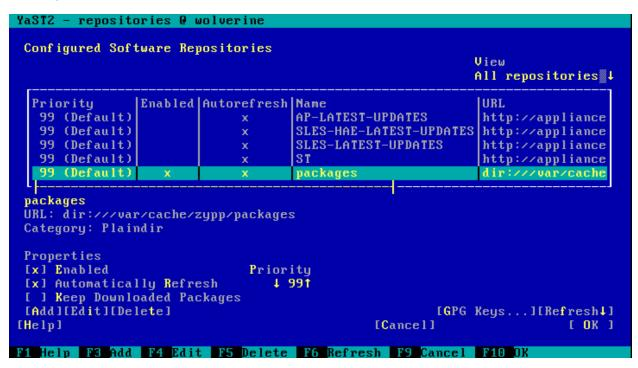
Using the Tab key go to Next

```
YaST2 - repositories 0 wolverine
 Media Type
            ( ) Scan Using SLP...
            ( ) Specify URL...
            ( ) FTP...
            ( ) HTTP...
            ( ) HTTPS...
            ( ) SMB/CIFS
            ( ) NFS...
            ( ) CD...
            ( ) DVD...
            ( ) Hard Disk...
            ( ) USB Mass Storage (USB Stick, Disk)...
            (x) Local Directory...
            ( ) Local ISO Image...
            [x] Download repository description files
[Help]
                       [Back]
                                               [Abort]
                                                                       [Next]
F1 Help F8 Back F9 Abort F10 Next
```

Type in path to the location where you have extracted the packages that were taken from the other server



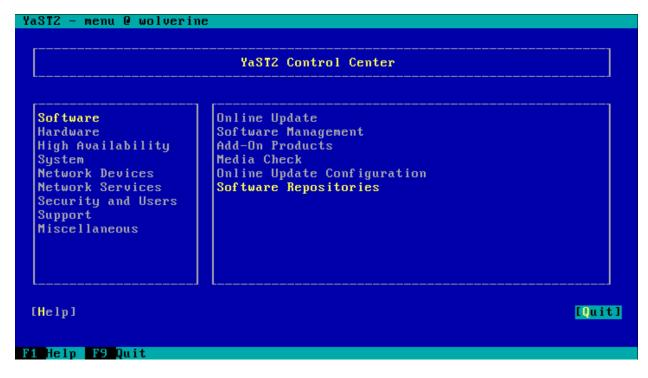
Local repo created and enabled



Use Tab top navigate to **OK** and hit Enter

```
YaST2 - repositories @ wolverine
 Configured Software Repositories
                                                            View
                                                            All repositories ↓↓
                                                             lurl
  Priority
                Enabled Autorefresh Name
                                     AP-LATEST-UPDATES
   99 (Default)
                                                             http://appliance
                             X
   99 (Default)
                                     SLES-HAE-LATEST-UPDATES http://appliance
                                     SLES-LATEST-UPDATES
   99 (Default)
                                                             http://appliance
   99 (Default)
                                     ST
                                                             http://appliance
   99 (Default)
                                     packages
                                                             dir:///var/cache
 AP-LATEST-UPDATES
 URL: http://appliance-repo.axway.com/products/ap/7.1.1/updates
 Category: YUM
 Properties
 [ ] Enabled
                               Priority
 [x] Automatically Refresh
                                  1 991
 [ ] Keep Downloaded Packages
 [Add][Edit][Delete]
                                                       [GPG Keys...][Refresh↓]
[Help]
                                               [Cancel]
                                                                         [ OK ]
F1 Help F3 Add F4 Edit F5 Delete F6 Refresh F9 Cancel F10 DK
```

Use Tab key to navigate to **Quit**



After this is done, run again the **upgrade.sh** script and wait for the process to finish.

Please have in mind that some files that are not a requirement would not be updated and you might notice some info, warning or error messages that some files have not been updated. This is an expected outcome and it does not indicate that there is a failure during the upgrade.

```
wolverine:/opt/upto711 # ls -latrh
total 700M
                                 7 20:12 upgrade.sh
-rwxr-xr-x 1 root root 882 Mar
                                 1 16:14 Appliance Platform 7.1.1 UP1-from-7.0.1
-rw-r--r-- 1 root root 699M Aug
drwxr-xr-x 2 root root 4.0K Aug
                                 2 15:08 rpms
drwxr-xr-x 2 root root 4.0K Aug
                                 2 15:08 libs
drwxr-xr-x 4 root root 4.0K Aug
                                 2 15:08 firmware
drwxr-xr-x 2 root root 4.0K Aug
                                 2 15:08 confs
drwxr-xr-x 6 root root 4.0K Aug
                                 2 15:08
drwxr-xr-x 6 root root 4.0K Aug 2 15:19 ..
wolverine:/opt/upto711 # ./upgrade.sh _
```